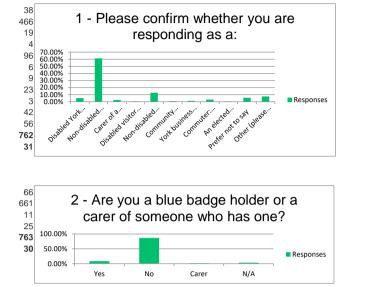
## Summary of the consultation taken from the worksheets in this spreadsheet.

In total there were 793 responses, of which 37 where hard copies sent in. Compared to other surveys, officers say this was a very good return

An elected member or parish council Prefer not to say Other (please specify)	3.02% 0.39% 5.51% 7.35% swere(
An elected member or parish council	0.39%
· ·	
Commuter: working in the city	3.02%
York business owner	1.18%
Community organisation	0.79%
Non-disabled visitor to York 1	2.60%
Disabled visitor to York	0.52%
Carer of a disabled person	2.49%
Non-disabled York resident 6	1.15%
Disabled York resident	4.99%

Yes	8.65%
No	86.63%
Carer	1.44%
N/A	3.28%
	Answere
	Skipped



73.75%

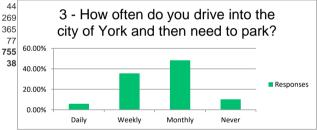
8.00%

Non-disbaled

disabled or carer of

Non-disbaled 86.63% disabled or carer of 10.09%

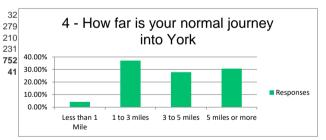




Less than 1 Mile	
1 to 3 miles	
3 to 5 miles	
5 miles or more	



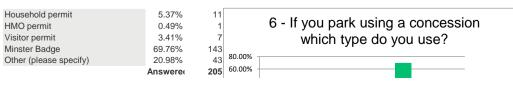
Skipped



	Answere Skipped
Other (please specify)	4.45%
Concession	2.50%
Season Ticket	0.42%
Pay by phone	12.66%
Debit / Credit Card	17.11%
Cash	62.87%

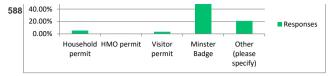


So from this we can assume that those paying by cash are the ones that were most motivated to respond to this, however with a just under 30% of responders paying by digital means this is still a reasonable number wanting to see the cash option available.

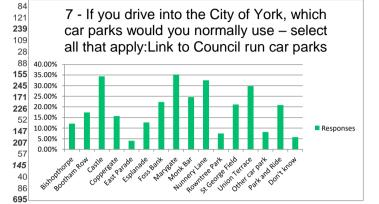




98

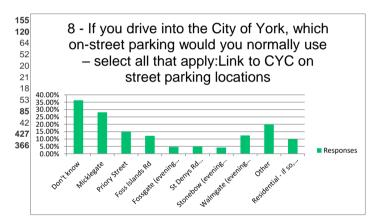


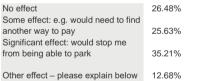
Bishopthorpe	12.09%				
Bootham Row	17.41%				
Castle	34.39%				
Coppergate	15.68%				
East Parade	4.03%				
Esplanade	12.66%				
Foss Bank	22.30%				
Marygate	35.25%				
Monk Bar	24.60%				
Nunnery Lane	32.52%				
Rowntree Park	7.48%				
St George Field	21.15%				
Union Terrace	29.78%				
Other car park	8.20%				
Park and Ride	20.86%				
Don't know	5.76%				
If you selected Other car park or Park and Ride					
	Answere				
	Skipped				



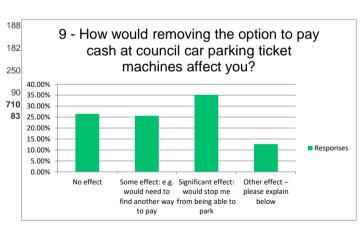
NB - Marygate is the most used car park from this survey <u>that is cashless only</u>

Don't know	36.30%
Micklegate	28.10%
Priory Street	14.99%
Foss Islands Rd	12.18%
Fossgate (evening only)	4.68%
St Denys Rd (evening only)	4.92%
Stonebow (evening only)	4.22%
Walmgate (evening only)	12.41%
Other	19.91%
Residential - if so, where?	9.84%
	Answere
	Skipped





Answerer Skipped



The comments are inlcuded in this survey where the majority refer lack of confidence in machines not working, card security, network going down, not wanting to share details, cost of using pay by phone app

Summary of comments

Also comments about helping them to bugdet by paying in cash.

263

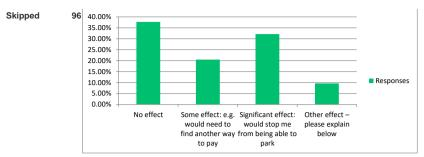
143 224

67

697

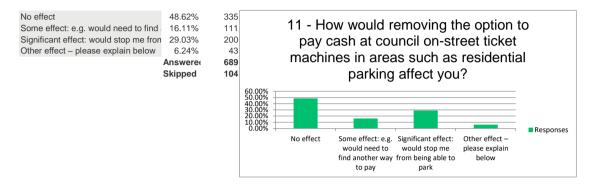
No effect	37.73%
Some effect: e.g. would need to find	20.52%
Significant effect: would stop me fron	32.14%
Other effect – please explain below	9.61%
	Answere

10 - How would removing the option to pay cash at council on-street ticket machines affect you?



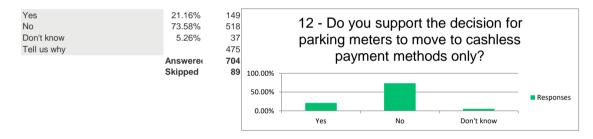
## Summary of comments

Comments not a strongly felt but saying cash is easier and cheaper to use citing the cost of using the app and lack of options if the network (App and card payments) goes down.



## Summary of comments

Nearly all of the comments are negative towards removing cash as citing problems with the App and the cost of using it, referring to the convenience fee.



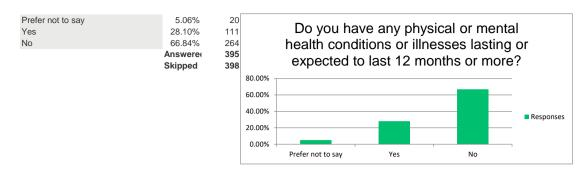
13 - Do you have any othe	comments about the council parking ticket machines?
Answered	385
Skipped	408

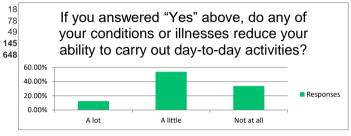
Summary of comments

While the comments are many there is a general view to retaining cash use and at least card use in machines and not wanting to soley rely on an App and observations for older people struggling with card and contactless options

## Equality questions

Prefer not to say Under 16 16-24 25-39	1.49% 0.00% 1.24% 9.93%	6 0 5 40	40.00% -	Your age: (please select the appropriate range)
40-55 56-59 60-64 65+	25.56% 10.17% 13.65% 37.97% Answere Skipped	103 41 55 153 <b>403</b> <b>390</b>	30.00% - 20.00% - 10.00% - 0.00% -	Prefer Under 16 16-24 25-39 40-55 56-59 60-64 65+ not to say
Prefer not to say Male Female	3.48% 44.28% 52.24%	14 178 210	60.00% -	Your Gender:
Non-binary/Gender Variant	0.00% Answere Skipped	0 402 391	40.00% - 20.00% - 0.00% -	Prefet not





 Prefer not to say
 4.37%

 Yes
 32.39%

 No
 63.24%

 Answerer
 Skipped

12.41%

53.79% 33.79% Answere(

Skipped

A lot

A little Not at all

17 126 246 <b>389</b> 404		Do you look support to, a long-term p conditions related to old which is p	nyone be ohysical of or illnesse age? (Ex	cause the r mental h es, or prob ccluding a	y hav ealth Iems nythii	/e
	70.00%					
	60.00% —					
	50.00% -					
	40.00% -					
	30.00% —					Responses
	20.00% -		_			
	10.00% -		_			
	0.00% +	1		1	<b></b> ,	
		Prefer not to say	Yes	No		